REFERENCES: LUKE 15:4-7; CHRIST'S OBJECT LESSONS, PP. 186-192; THE DESIRE OF AGES, PP. 476-484.

The Good Shepherd

Memory Verse:

"Be happy with me because I found my lost sheep!" LUKE 15:6, ICB.

The Message:

Jesus cares for you and me.

Parents:

By the end of the month you can help your child

Know that Jesus loves them as the shepherd loved his sheep.

Feel safe because Jesus cares for them.

Respond by saying thank You to Jesus.



Baa! says the woolly lamb. Woolly Lamb wants his mother. Baa-baa! Don't worry, little lamb. The shepherd will help you.




ake up, shepherd! It's time to get up. (Point to the shepherd, then the sheep.)


Wake up, sheep! It's time to nibble the thick, green grass.

Wake up, Woolly Lamb! (Point to the black lamb.) It's time for breakfast. Baa-baa!










on't move, fluffy sheep.
Don't move, Woolly
Lamb. It's time for the shepherd to count the sheep.

(Touch child's nose for each count.) 1-2-3-4-5. The shepherd is counting the sheep. 21-22-23-24. Are all the sheep safe? 97-98-99-100! Yea! (Clap hands.)

All the sheep are counted. All the sheep are safe.





he sun is high in the sky. The sun feels hot. The sheep feel thirsty. Woolly Lamb stays close to mother sheep.

Sniff-sniff! (*Pretend* to sniff.) The sheep smell water.

Let's run to the water. (Run to the sink; drink water.)









alking, walking.
The sheep are tired of walking. "Let's stay here for a while," the shepherd says.
But big flies buzz about the sheep.
(Point to the flies.)
Buzz-buzz! (Tickle your child.)


Flies buzz Woolly Lamb's eyes. Flies buzz Woolly Lamb's nose. Woolly Lamb stamps his feet. (*Stamp feet.*) All the sheep stamp at the flies.





on't move, fluffy sheep, don't move! The shepherd takes care of each sheep. (Touch child's face.) The shepherd takes care and counts (Touch child's nose and count.) 97-98-99.

Uh-oh! Woolly Lamb is not here. Where is Woolly Lamb?











oolly Lamb, where are you?" (Child hides face with tissue.)

Is Woolly Lamb in the pool? (Point.) No, he is not there. (Shake head.) Is he near the rocks? (Point.) No, not there.

Where is Woolly Lamb? Shh! Listen. (Your child says, "Baa!")

Oh, there you are! (Remove tissue; hug child.)



aa-baa! Woolly
Lamb is safe.
Thank you, shepherd,
for finding him.
Thank you, shepherd,
for bringing him back.
Thank You, Jesus,
for loving our own
little lamb. (Hug child.
Spin with child around
the room.)







You and your child play making different animal sounds. Thank God for animals.



Play hide-and-seek with your child.
Hug him/her when you find him/her. Then sing the memory verse song. (See page 42.)

Make up a little song about the shepherd and the sheep or, with your child, sing one that you learned in Sabbath School.

tudy these suggestions for something to do each day with your child. Select those that are appropriate for your child's developmental stage and repeat them often.

In a box or drawer, put things related to the lesson (cotton or toy sheep, some food, water in a plastic bottle). Use them to tell the Bible story to your child.

Look for things with different textures. With your child, touch them and talk about how different things feel. Look for a texture that feels like sheep's wool.



Put some food for birds on a bird feeder, or let your child help you feed some animals at the park. Tell the lost sheep story while playing "Follow the Leader." Crawl under the table, climb "mountains" (pillows), and so on.

Make a trail with paper streamers.
Have your child find his/her way to the "lost sheep" by following the streamers. Sing "The Good Shepherd." (See page 63.)

With your child, make an edible sheepfold and sheep. Make the sheepfold with bread, cookies, or fruit pieces. Make sheep out of banana pieces or some other fruit covered with coconut.

Sing a song or make one up about mother sheep and other animals taking care of their babies.

Along with your child, using blocks, build a sheepfold for the sheep.

Show your child how to model some sheep with play dough or make cookies with the shape of sheep or a shepherd's staff.

Have your child say thank You to Jesus for giving them a mommy and/or daddy to take care

> of them.

Hide a toy stuffed animal. You and your child can look for it and sing the memory verse song when you find it. (See page 42.) Play a call-and-respond game.
Parent calls: "Little lamb, little lamb, where are you?"
Child answers
with animal sound.
(Repeat with other animals.)