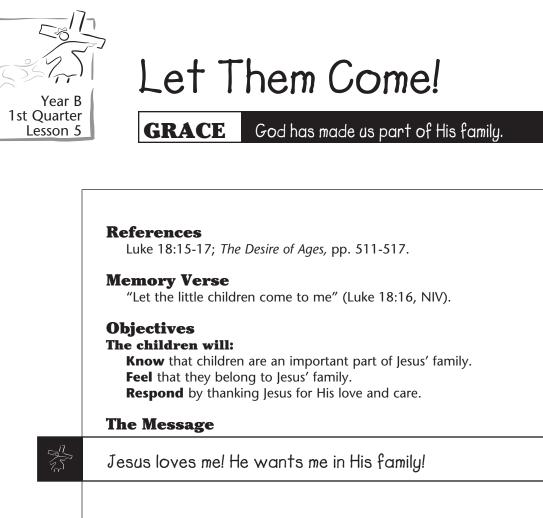
# LESSON



## Getting Ready to Teach

#### The Bible Lesson at a Glance

Jesus enjoys being with the children. He invites them to come to Him, and He talks to them and listens to them. He hugs them and holds them on His lap. Jesus' disciples try to send the children away, but Jesus tells them to let them stay with Him, that children are an important part of His family.

#### This is a lesson about grace.

Jesus loved the children long ago, and He loves children today. He welcomes all, young or old, into His family.

#### **Teacher Enrichment**

"Among the Jews it was customary for children to be brought to some rabbi, that he might lay his hands upon them in blessing; but the Saviour's disciples thought His work too important to be interrupted in this way. . . . The Saviour understood the care and burden of the mothers who were seeking to train their children according to the word of God. He had heard their prayers. He Himself had drawn them into His presence. . . .

"Thus several mothers came to-

# FIVE

		<b>Program Outline</b>	;
LESSON SECTION	MINUTES	ACTIVITIES	MATERIALS NEEDED
Welcome	ongoing	Greet students at door; hear pleased/troubled	none
Readiness Options	up to 10	A. Baby Time	baby dolls and baby items, mothe with a baby (optional)
		B."Jesus Loves Me" Plate	paper plates, pens/pencils/crayon: art supplies, hole punch, yarn or heavy string
		C. Stay Away	adults or teenagers
Prayer and Praise*	up to 10	See page 57. <b>*Prayer and Praise</b> may be used at any time during the program.	
Bible Lesson	up to 20	Experiencing the Story	older adults (optional)
		Bible Study	Bible
		Memory Verse	Bible
Applying the Lesson	up to 15	Hugs From Jesus	Jesus with children pictures (optional), "Run to Jesus" ( <i>Little</i> <i>Voices Praise Him,</i> no. 57)
Sharing the Lesson	up to 15	l'm in Jesus' Family	sticky labels, marker, crayons

gether, with their little ones. Some of the children had passed beyond the years of infancy to childhood and youth. When the mothers made known their desire, Jesus heard with sympathy the timid, tearful request. But He waited to see how the disciples would treat them. When He saw them send the mothers away, thinking to do Him a favor, He showed them their error. . . . He took the children in His arms, He laid His hands upon them, and gave them the blessing for which they came. . . .

"It is still true that children are the most susceptible to the teachings of the gospel; their hearts are open to divine influences, and strong to retain the lessons received. . . .

"Fathers and mothers should look upon their children as younger members of the Lord's family" (*The Desire of Ages,* pp. 511-515).

#### **Room Decorations**

Continue to use the Israelite home and Temple decor used in Lessons 1-4. Add a large picture or felt stand-up of Jesus. A bulletin board might have a picture of Jesus with children. Around the picture, add photos or handprints/ footprints with names of your Sabbath School children written on them.

## Teaching the Lesson

#### Welcome

Welcome students at the door. Ask how their week has been-what they are pleased/troubled about. Encourage them to share any experiences from last week's lesson study. Have them begin the readiness activity of your choice.



#### **Readiness Activities**

Select the activity most appropriate for your situation.

#### A. Baby Time

Ask a mother with a small baby to come to your class and talk about how gentle we need to be with babies (optional). Children can role-play caring for a baby with baby dolls.

#### **Debriefing**

Allow response time as you ask: **Do any of you have** a baby in your family? Who loves babies? You were once a baby too. Today we will hear a story about Jesus' love for babies and little children. But no matter how old you are, Jesus loves you and wants you in His family. Today's message is:

□ baby dolls and baby items

You Need:

□ mother with a baby (optional)



Jesus loves me! He wants me in His family!

Say that with me.

#### **B. "Jesus Loves Me" Plate**

Give each child a paper plate on which you have written "Jesus Loves Me" at the top. Help each child write their name at the bottom and draw a picture of themselves in the middle, then decorate the plate. Punch a hole in the center top, and fasten a piece of yarn. Send these home, or you can add them to your room decorations.

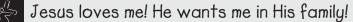
#### You Need:

paper plates □ pens/pencils  $\Box$  art supplies □ hole punch □ yarn or

heavy string

#### **Debriefing**

Allow response time as you ask: Whom does Jesus love? That's right! He loves everyone! Jesus loves children. He loves each of you very much. Do you love Him? Today we will hear a story about Jesus and some children. Today's message is:



Say that with me.

#### **C. Stay Away**

Have a few adults or teenagers stand in a circle, holding hands. Have one adult stand in the middle as Jesus. Allow one child at a time to try to get through the clasped hands of the circle and stand in the middle with Jesus.

You Need: adults or teenagers

#### Debriefing

Allow response time as you ask: **How hard was it to get into the** circle? Some people tried to keep children away from Jesus. Today's message is:

Jesus loves me! He wants me in His family!

Say that with me.

\* NOTE: Prayer and Praise appears on page 57.



You Need: older adults (optional)

#### **Experiencing the Story**

Do the following finger play:

#### "Let Them Come"

The children came to Jesus.	Motion toward self.
His disciples sent them away.	Wave away.
Then Jesus said, "Let them come	Motion toward self.
And sit with Me today."	Pat a space beside you.

#### **Setting the scene:**

Invite the children to sit around your chair. Ask the children to make their faces sad or happy at the appropriate times in the story.

#### Read or tell the story.

One day some mothers heard that Jesus was in their town. They had heard a lot about Jesus—He healed people, He told wonderful stories, and He was kind and loving to people. The mothers wanted Jesus to pray for their children and bless them. So they picked up their babies and held their other children's hands as they went to find Him.

They found Jesus sitting under a tree, talking to some grown-ups. Jesus' helpers were standing nearby. The helpers looked at all the mothers and children as they came near.

One of the mothers walked right up to the men and said, "Excuse me. We would like to have Jesus pray for our children." One of the men frowned. "Jesus is busy," he answered. "Come back later." The frowning man didn't think children were important. He thought they would just bother Jesus.

The mothers and the children were sad [sad faces]. They started to go back home. But Jesus saw what was happening. He stood up and said, "Let the little children come to Me. Don't stop them. They're part of My family" [children smile].

Then Jesus opened His arms, and a little girl ran to Him. He picked her up and hugged her. Soon all the children ran to Him.

What do you think Jesus did next? He let the children climb onto His lap. He let them touch His hands and His face. He let them give Him hugs and kisses. Jesus smiled at the children and laughed at their jokes. He held each child in His arms and prayed for them.

The mothers were so happy [happy faces] that Jesus loved all the children and welcomed them into His family. Jesus loves you! We are part of His family too.

#### Debriefing

Allow response time as you ask: If you had lived when Jesus did, would you have tried to get close to Jesus? How would you have felt if someone had turned you away? Why do you think Jesus said "Let the children come to Me"? Remember our message? Let's say it together:

Jesus loves me! He wants me in His family!

#### **Bible Study**

You Need:	Lu
D Dible	to
🗅 Bible	H

Open your Bible to Luke 18:15-17. Point to the text and say: **Here is where we** 

find today's story in God's Word, the Bible. Read the text aloud.

#### Debriefing

Allow response time as you ask: Who brought their children and babies to Jesus? What did they want Jesus to do? What did the disciples tell the mothers? What did Jesus say? And what's our message?

Jesus loves me! He wants me in His family!

#### **Memory Verse**

You Need:

Turn to Luke 18:16. Hold the Bible so that the children can see the verse. Say: **This is** where our memory

verse is found in God's Word, the

**Bible.** Read the text aloud. "**Let the little children come to me**" (**Luke 18:16, NIV**). Have the children repeat the verse after you, using the following motions:

### "Let the little children

come

to me."

Luke 18:16

Hold hand out with palm down as if to show how tall a small child is.



Beckon to come with hand.

Point to self.

Palms together, then open.





#### **Hugs From Jesus**

# You Need: Jesus with children pictures (optional) Little Voices Praise Him, no. 57

Say: Jesus loves you! He is not here in person to hug you, but when your mothers or fathers or grandmas or grandpas or Sabbath School teachers hug you, they are acting just as Jesus did. Let's have a big group hug to remember how much Jesus loves you.

Have the children form a circle, hold hands, step forward as far as

possible, then put their arms around the person next to them. Then sing together "Run to Jesus" (*Little Voices Praise Him*, No. 57).

#### **Debriefing**

Allow response time as you ask: Does Jesus think children are important in His family? What are some of the ways Jesus shows His love to us today? Who does Jesus use to show His love to us? So let's remember:

Jesus loves me! He wants me in His family!

If available, give each child a surprise gift of a picture of Jesus with some children.



#### **Sharing the Lesson**

#### You Need: sticky labels marker crayons

#### I'm in Jesus' Family

Beforehand, write "I'm in Jesus' Family" on a blank sticky label for each child. Have the children draw/decorate/color their label.

#### Debriefing

Allow response time as you ask: Whom does Jesus want in His family? Does He invite everyone to join Him? He especially loves children, but everyone is welcome in Jesus' family. You've just made a name tag that says "I'm in Jesus' Family." As you wear your name tag this week, tell someone what it says, and tell them that Jesus wants them in His family too. And remember our message . . .



Jesus loves me! He wants me in His family!

#### Closing

Pray that this week the children will remember how much Jesus loves them.

\*

#### **PRAYER AND PRAISE**

#### Fellowship

Report the students' joys and sorrows (pleased and troubled) as reported to you at the door (as appropriate). Allow time for sharing experiences from last week's lesson study and review the memory verse. Acknowledge any birthdays, special events, or achievements. Give a special, warm greeting to all visitors.

#### **Suggested Songs**

"With Jesus in the Family" (*Little Voices Praise Him*, no. 273)

"Jesus Loves Me" (Little Voices Praise Him, no. 102)

"My Best Friend Is Jesus" (Little Voices Praise Him, no. 218)

"Jesus, Friend of Little Children" (Little Voices Praise Him, no. 110)

"Jesus Loves the Children" (Little Voices Praise Him, no. 106)

"Jesus Loves the Little Ones" (Little Voices Praise Him, no. 107)

#### Mission

Say: Children live in many different countries all over the world. Jesus loves all children and wants them to be part of His family. Let's listen now to a story about a child who lives in a different part of the world.

Use a story from Children's Mission.

#### Offering

Say: You brought your money so that children in all parts of the world can learn that Jesus loves them too.

Sing an offering song as the children put their offering in a container.

#### Prayer

Pray that all children in the world will know how much Jesus loves them. Thank Jesus for loving them so much.

\*Prayer and Praise may be used at any time during the program.

#### STUDENT LESSON

## Let Them Come!

#### References

Luke 18:15-17; *The Desire of Ages,* pp. 511-517 Who is your favorite grown-up besides your parents? Is it your grandma or grandpa? Your Sabbath School teacher? When Jesus was on earth, He was many children's favorite grown-up.

#### **Memory Verse**

"Let the little children come to me" (Luke 18:16, NIV).

#### The Message

Jesus loves me! He wants me in His family! One day a little boy's mother heard that Jesus was in her town. She didn't know where He was, so she asked her neighbor, "I heard that Jesus is in town. Do you know where He is? I want Him

to pray for my little boy."

"Jesus is here?" the neighbor asked. "I'll come with you to find Him." The neighbor picked up her little girl. The two mothers walked quickly toward town. Another mother

saw them. "Where are you going?" she asked.

"We're going to find Jesus," the first mother said. "Come with us!"

"I will," said the

mother. She called her two children. "Come, children. We're going to see Jesus!"

As the mothers and their children hurried toward town, they saw more mothers with their children.

"They must know where Jesus is," the first mother said. "Let's follow them." So they did.

Finally they saw Jesus sitting under a tree. He was talking to some grown-ups. Jesus' helpers were standing nearby. They looked at all the mothers and children.

One of the mothers walked right up to the men and said, "Excuse me. We would like to have Jesus pray for our children."

One of the men frowned. "Jesus

is busy," he answered. "Come back later."

The mothers and the children were sad. They started to go back home. But then Jesus stood up and spoke to the frowning man. "Let the little children come to Me. Don't stop them. God loves them. They're part of My family."


Jesus opened His arms, and a little girl ran to Him. He picked her up and

hugged her. Soon all the children ran to Him.

What did Jesus do next? He let the children climb onto His lap. He let them touch His hands and His face. He let them give Him hugs.

Jesus smiled at the children. He held each child in His arms and prayed for each one.

The mothers and the children were so happy that Jesus loved all the children and welcomed them into His family. Jesus loves us! We are part of His family too!



# Do and Say

#### Sabbath

Each day this week, read the lesson story together, and use the following motions to review the memory verse.

"Let the little	Hold hand out with palm
children	down as if to show how tall
	a small child is.
come	Beckon to come with hand.
to me."	Point to self.
Luke 18:16	Palms together, then open.

#### Sunday

Read Luke 18:15-17 together. Ask: "Would you have liked to see Jesus too? What do you think He would say to you?" Hold your child on your lap as you pray together.

#### Monday

Using a doll, role-play getting ready to meet with Jesus. Help your child wash the doll's face and hands, comb its hair, and dress it in clean clothes.

#### Tuesday

Help your child share the name tag made in Sabbath School. If your child didn't make one, cut out a name tag from paper, and write "I'm in Jesus' Family" on it. Have your child share it with another child and tell them Jesus loves them.

Help your child name and count all the children they know. Ask: "Does Jesus love all those children too?"

#### Wednesday

Talk to your child about prayer. Remind them that prayer is one way we talk to Jesus. Ask: "What would you like to tell Jesus?" Pray together and thank Jesus for hearing your prayers.



Have your child sit on your lap as you sing together "Jesus Loves the Little Children" and "Jesus

Loves Me." Have your child close their eyes and imagine they are sitting on Jesus' lap.

#### Friday

Role-play children trying to see Jesus, and the disciples keeping them away.

Help your child count the number of people in your family. Ask: "How do they show you that they love you? How do you show that you love them?" Thank Jesus for your family.

